





Easy-to-use color management solution that meets every demand for color management

AccurioPro ColorManager Suite

Color management, which directly contributes to print quality, is essential for every printing company.

However, color management can be very difficult to perform with current software solutions.

For example, what is necessary is not only color matching for single printer, but also a wide variety of tasks for all the devices a customer has, such as engine linearisation, color matching/validation, maintaining color condition, and tracking.

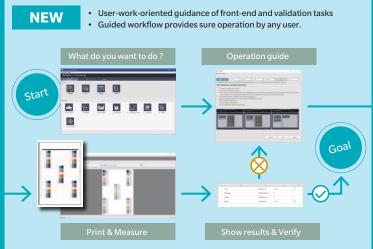
Konica Minolta offer such customers the easiest-ever color management solution

Accurio Pro Color Manager Suite is an all-in-one solution which realises highly effective easy-to-use color management.

And it integrates with printers (DFEs) and IQ-501 as well, to realise high-level integrated work-flow.







Operational procedures are easy to understand.

Color management involves a wide variety of tasks, which have different operational procedures.

• Examples: Color matching to new type of paper or new target, daily management of printer condition, checking color reproduction condition before printing, etc.

Accurio Pro Color Manager employs wizards to navigate the procedures for each task. This enables even unskilled operators to perform color management with ease.

Operations are automated.

Many companies are shifting their color management from visual management to quantified management. However, they still need to perform labor-intensive operations.

 Examples: Printing/measurement of charts necessary for quantified management, pass/fail judgement based on numerical values, reporting/verification of color management status, etc.
 AccurioPro ColorManager automates all these laborious tasks.

Operations are seamless.

Konica Minolta offers KM-unique color management products including IQ-501 and AccurioPro Cloud Eye. By integrating with these products, AccurioPro ColorManager realises easier and seamless operations for measurement and color quality management.

Accurio Pro Color Manager Suite

Accurio Pro Color Manager Suite is the ultimate color management solution that encompasses a wide range of features required for color management in a single package. This makes it easier than ever to perform color management.

Color management is complex, involving a wide range of tasks, such as engine base setup, profile creation for each color or paper type, color validation, maintaining color condition, and tracking.

By combining all these tasks into a single package and functionally integrating with IQ-501, Konica Minolta realises a unified color management solution that is sophisticated yet simple.

AccurioPro ColorManager Suite consists of AccurioPro ColorManager Advance, AccurioPro ColorManager Print and AccurioPro Cloud Eye.

Accurio Pro Color Manager Advance

AccurioPro ColorManager Advance is a wizard-based software that facilitates the following two operations:

- 1. Engine base setup to achieve the performance level required by the printer specifications.
- 2. Profile creation for precise reproduction of the color that an operator intends to output.

In addition, its capability to verify the created profile avoids procedural errors to ensure accurate operations.

AccurioPro ColorManager Advance also minimises color-related troubles and realises accurate color management by verifying whether the paper to be used can reproduce the target color.





Accurio Pro Color Manager Print

 $\label{lem:constraint} Accurio Pro\ Color Manager\ Print\ is\ an\ application\ for\ effectively\ managing\ colours\ on\ a\ computer.$

Automatic colour matching for printed matter lacking colour charts by merely reading the colour samples with a scanner thanks to the link between the scanner and the IQ-510. It helps increase work efficiency through reducing man-hours for colour matching and offering more accurate colour reproduction.

Scan a colour sample without a colour chart







Automatic colour

High accuracy colour matching

Allows highly accurate colour matching of samples without colour charts.

Quick

Colour matching work is shortened to just 5 minutes. Helps prevent wasting paper from redoing colour matching.

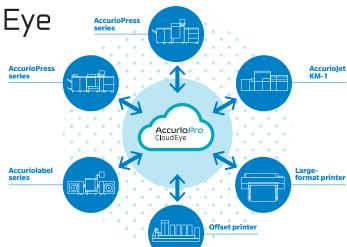
Simple

Even an unskilled operator can match colours. No more variations due to skill levels

Accurio Pro Cloud Eye

AccurioPro Cloud Eye provides centralised color management to businesses with printing operations at multiple locations by ensuring accurate color reproduction at each printer via the cloud. Color management procedures can be easily consolidated not only within your offices, but also with cooperative companies and at your factories.

AccurioPro Cloud Eye will transform the way you work. By maintaining consistent color reproduction conditions, this innovative system ensures accurate, real-time color reproduction regardless of the operator's experience.

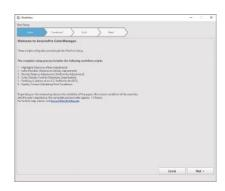


Key features of AccurioPro ColorManager Advance

Engine basic setup

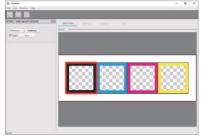
To provide the following workflows to adjust several color settings managed on the printer engine, and the full workflow to guide operators in recommended processes.

- · Highlight adjustment
- · Maximum density adjustment
- · Density balance control
- Color density control (color adjustment for each paper type)



Color control verification

To verify whether the printer engine color adjustment results conform with Konica Minolta's standard (that is called engine gamut check). User can confirm whether or not re-adjustment is needed. This will be helpful to ensure optimum and stable color quality in the printer engine. In addition, to verify whether or not the color gamut with the paper to be used for actual production is suitable for the target print standard color gamut (in-gamut or out-of-gamut) before creating a printer profile. This will also be helpful to avoid wasted work and consider proper paper selection and target color quality level.





Create profile

To create higher quality ICC profile suitable for individual printing conditions with actual paper to be used and individual printer engine conditions. Profile calculation settings are optimised for Konica Minolta standard color. The following setting options can be selected.



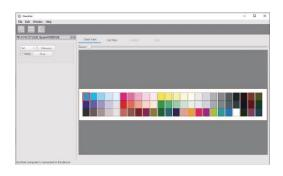




	Type of ICC profile	Description	
ICC-standard	Printer profile	Standard printer profile setting. This is used for production printing in CMYK workflow.	
ICC-max. Black.	Printer profile	Black replacement prioritised setting. This is to reduce toner consumption, keeping as good color quality as possible. Color quality would not be as good as standard setting.	
DL-standard	Device link profile	$ CMYK-CMYK\ device\ link\ profile\ for\ production\ printing\ in\ CMYK\ workflow.\ Relative\ color imetric\ rendering\ intent.$	
DL-simulation	Device link profile	CMYK-CMYK device link profile used for proof printing (Simulation) and printing on colored paper media. Intended for absolute colorimetric rendering.	
DL-RGB production	Device link profile	RGB-CMYK device link profile used for production printing in RGB workflow. Intended for perceptual rendering. This makes perceptual quality (smooth color relationship and highly saturated color) for e.g. photographs.	
DL-office print	Device link profile	RGB-CMYK device link profile for business document printing. Intended for saturation rendering. This is helpful for eye-catching graphics where color impact is more important than color accuracy, such as pie charts in business documents.	

Profile inspection

To check about ICC profile accuracy using icc-based color simulation technology. This can confirm whether newly prepared ICC profile is correctly and precisely generated or not by correct process and operations.



Key features of AccurioPro ColorManager Print

Easy to understand operation flow

Colour matching is explained with the use of illustrations on each screen with the operation flow displayed. In addition to basic adjustments, the following useful functions are also available.

- Fine Adjustment
- · Area selection



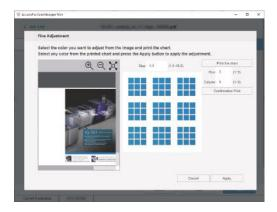




Fine Adjustment

To make colours even more accurate, this function selects the appropriate colour from the relevant colour chart and adjusts it. Even finer colour matching can be achieved by charting the colours selected on the preview screen in percentage units.

This is useful for outputting key colours, such as corporate colours.



Area Selection

This function trims the document data adjustment region to the same size as the colour sample if the document data and colour sample sizes do not match.

This is useful when using part of the document data as the colour sample, such as when cutting the colour sample from a pagination job.



Key features of AccurioPro Cloud Eye

Real-time sharing and management of the latest color reproduction status via the cloud

Daily color management Eliminates erros across all locations, providing reliable color management

Automated, accurate color management and judgement regardless of the user's experience

Manage colors and make color judgements on a daily basis under uniform conditions between multiple locations and multiple devices. Preset colour conditions provide colour measurement and judgement in a wizard-style interface so that even operators without special skills can maintain the same level of color reproduction.

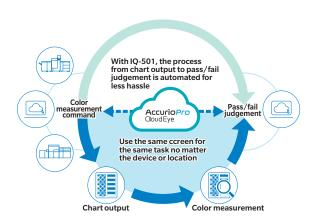


Uniform color measurement and management tasks

Because you can use the same color management method between different devices, locations, and even subcontractors, uniform color management is simple. can maintain the same level of color reproduction.

Reduced task times through linking with IO-501

On devices equipped with the Intelligent Quality Optimiser IQ-501 automatic quality optimiser option, it is possible to set commands from the main unit panel. Automated color measurement tasks via the IQ-501 also reduces the workload of time-consuming color measurement tasks.



Centralised color management of printers across multiple locations applying unified standards

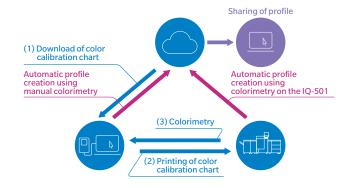
Color matching Centralised management of color matching

Automatic creation of Device Link profile

Because AccurioPro Cloud Eye employs a feedback method for measurement results, the system enables the automatic, simple creation of high precision Device Link profiles even for users who has no colour expertise.

Sharing of profile settings

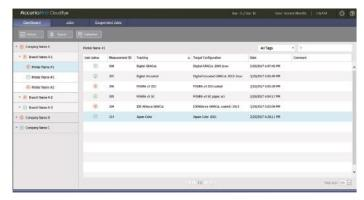
As profile creation settings defined by administrator are delivered and shared, centralised management of colour matching across all locations and cooperative companies becomes possible.



Reporting List display of management status of printers

List display of the latest measurement results

After logging in via web browser, the latest color management status for the managed companies, locations, and printers can be displayed on a list on the main screen.



Dashboard Screen

Detailed display of measurement results

Graphs and reports show users detailed information regarding the management status and judgement results of each printer at their own factories and their cooperative companies.



Generation of measurement results report

Reports including detailed judgement result for each measurement are available from a database and are easy to share at any location.

Sharing of measurement results

 $\label{thm:management} \mbox{ Management results can be shared with cooperative companies and other users.}$

Report					
Details					
Job ID:	-		Date / Time:	7-30 10-3	
User rame:	And the Party	art .	Target config.:	Frank Teager Sorbig.	
Meas, device:		THE ST. SHIPPER	Tarpet Profile:	Minimum or other	
Printer	1000		Tolerance:	THE RESERVE AND ADDRESS.	
Averaging:	100		Substrate:	Security Sec	
Meas conditions:	30mm / 5	bern borne	THE REAL PROPERTY.	No.	
Colors					
Summary		Patch	at	Tolerance	Recult
Paper white		C21	2.68	3	Paga
Average			2.90	2	Para
Maximum		A12	7.12		Past
dH max. CMYRGE		86	-2.59	4	Paul
#Ch Ø CMY gray			1,81	2.5	Para
Primaries	- 4		ь	he	
Paper white	92.09	0.61	-0.91	177.00	
Black	15,84	0.38	-0.41		
Cyen	54.28	-14.24	-45.07	/ 103	1
Magenta	46.01	73.16	1,65	6 1	
Yellow	84,97	-3.37	91.61	1	1
Overprints				1 1	1
Cy/Mag/Yet.	23.18	1.65	-0.03		9
Cyen/Mag.	24.09	22.79	41.64		
Cyan/Yellow	50.42	-60.68	26.93		
Man Wellow	45.01	88.87	45.10		

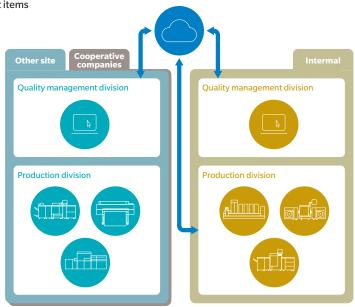
Data sharing sharing of key color management items

Sharing of key items

This system provides "Tracking"-daily management results and status, and "Target Configuration "-configuration of target value, judging criteria, and profile creation. These key items of color management can be shared at multiple locations as well as between external AccurioPro Cloud Eye users. This enables streamlined operations and total cost reduction.

Sharing items

- Target Configuration
 Management standards. A file that combines color target values, tolerances of management, and condition setting for Device Link profile.
- 2.Tracking
 This is a combination of the printer and its Target
 Configuration to manage printer color reproduction.



Major specifications of AccurloPro Color Manager Advance

Major functions			
Drintonainos	Independent	Functions except for the engine setup function.	
Print engines	Dependent	Engine Setup function (Supported models only)	
	Highlights		
	Density Balance		
Engine set UP	Solid Densities		
	Color Densities Control		
	Gamut Check		
	Device link	CMYK-CMYK	
ICC profiles		RGB-CMYK	
	CMYK printer		
	Measurement data visualize		
CMYK printer	Automated parameter setup		
	ICC v2/v4 profile		
	KM FD-7, FD-5BT2, FD-5BT, FD-5		
Supported	KM FD-9		
measurement	KM MYIRO-9		
equipment	KM MYIRO-1		
	X-Rite i1Pro, i1Pro2		
	Color Care target		
Charts	Control wedge	Fogra/Ugra v3.0, P2P51, etc.	
	Profiling chart	TC1617	
Quality accurates	Validation	Fogra, G7, Japan Color, JMPA	
Quality assurance	Simple Pass/Fail info		

Major specifications			
	os	Windows: 8.1, 10 Mac: OS X10.10, 10.11; macOS 10.12, 10.13, 10.14, 10.15	
	СРИ	Intel *or AMD processor with 64-bit support 2 GHz or faster processor	
	Memory	at least 4 GB; 8 GB recommended	
	HDD	at least 8 GB of available hard disk space is recommended	
	Interface	USB 2.0 (Hi-speed) or Ethernet (100Base-TX)	
System	Display	Display hardware capable of displaying $1,024\times768\text{pixels or more;}1,366\times768\text{or more is recommended}$	
	Supported models	AccurioPress C6100/C6085 AccurioPress C3080/C3080P/C30700/C3070P AccurioPress C14000/C12000 AccurioPress C83hc/C73hc AccurioPress C3136/C136P/6120 AccurioPress C4080/C4070 AccurioPrint C4065 AccurioPrint C100 AccurioPrint C100 AccurioPrint C100 AccurioPress C7100/C7090	
Language		Japanese, English, French, Italian, German, Spanish, Korean, Simplified Chinese, Traditional Chinese	
Manual		Online	
License		Software license (online/offline)	
Update		Check existence of new version (SMP needed)	

Major specifications of AccurioPro ColorManager Print

Major functions		
Applicable devices	The following configuration is required to use this application. • Can connect to the Intelligent Quality Optimizer IQ-501. • Includes a scanner. Or, can include a scanner as an option. • Uses the Image Controller IC-604/605/607/609/610 from Konica Minolta (cannot be used with the IC-4XX from EFI or the IC-3XX from Creo). * Even in the configuration above, this application may not be available depending on the firmware version you are using.	
Restrictions	• Jobs that include RGB objects cannot be adjusted. • Supports the following colour sample sizes. Sizes of 297.0 mm x 431.8 mm or less (A3 / A4 / A5 / A6 / JIS-B4 / JIS-B5 / JIS-B6 / ISO-B5 / ISO-B6 / SRA4 / Tabloid / 9 x 11 / Legal / 8 x 13 / Letter / Statement / Post Card / 8K / 16K / Custom size*) • The short side must be 51 mm or more. • The minimum size for colour samples that will be trimmed is 51 mm.	

Major specifications			
	os	Windows: 8.1, 10 (32-bit/64-bit)	
System	CPU	Intel (R) Core (TM) i7-7500U CPU @2.70 GHz (Recommended)	
	Memory	The available memory size must be 1.5 GB or more	
	HDD	At least 3 GB of available hard disk space is recommended	
	Network	TCP/IP (IPv4/IPv6)	
		*Cannot be used in environments that only support IPv6.	
Languages (Preinstalled)		English, Japanese, Simplified Chinese, German, French, Italian, Korean,	
		Traditional Chinese, Spanish	
User Manual		Online	
Licence		Software licence (online/offline)	
Update		Checks existence of new versions	

Major specifications of AccurioPro Cloud Eye

Major functions			
	Measurement of management control wedge		
	Pass/fail judgement for measurement data		
Daily management	Adding measurement data to database		
Daily management	Automatic measurement linked with IQ-501		
	Support for arbitrary target		
	G7 validation		
	List display of management status of multiple printers and locations		
Reporting	Time-series graph, detailed information on measured values		
Reporting	Reports for measurement results		
	E-mail notice of pass/fail result		
	Profile creation		
Colour matching	Custom target profile		
	Automatic optimisation of profile through measurement data feedback		
	Sharing of printer management status and measured values for each		
	target (Tracking sharing)		
Data sharing	Sharing of target configuration (combination of measurement conditions		
	and management standards)		
	Sharing of Tracking and Target Configuration among users		
	Creation and registration of target configuration		
	*Content of target configuration		
	• Target ICC profile • Tolerances of pass/fail judgement		
	Daily management control wedge Device link profile creation settings		
Setting of usage	Measurement equipment settings		
conditions	Creation and registration of tracking		
	*Tracking: daily management unit = combination of printer and target		
	Configuration		
	Creation of employee user ID		
	• 3 tiers authorisation settings		

	Major specifications
Product name	AccurioPro Cloud Eye
Software type	Web application, Windows application
Measurement function	Major supported charts • IDE Alliance Digital 2009/2013 • Ugra/Fogra media wedge V3.0 • Japan Color control strip V1.0 • I18.7-3, IT8.7-4, ECI2002, TC3.5 • JMPA ECI 2002, JMPA 2018 Control strip • P2P51, TC1617x, G7 Verifier
Usage environment	Supported measurement equipment Konica Minolta: IQ-501, FD-5/7 series, FD-9, MYIRO-1 X-Rite: il1Sis, il1Sis XL, il1Sis Z XL, il1Pro2, il100, il102, il1Pro3, il103, il1Pro3 Plus Management status browsing and reporting PC: Windows 7 onwards, OS X 10.11 onwards Mobile device: Android 4.4 onwards, iOS 7.0 onwards Measurement operations (PC only) Windows 7 onwards: Windows applications (recommended)

- $The specification and functions above \, may \, not \, be \, supported \, or \, available \, depending \, on \, used \, OS \, or \, applica \, and \, applica \, applic$ tion, network protocol, network composition and system configuration
- Specifications and accessories are based on the information available at the time of printing and are subject to change without notice.
- $Konica\,Minolta\,does\,not\,warrant\,that\,any\,prices\,or\,specifications\,mentioned\,will\,be\,error-free.$
- $All\, brand\, and\, product\, names\, may\, be\, registered\, trademarks\, or\, trademarks\, of\, their\, respective\, holders\, and\, product\, names\, may\, be\, registered\, trademarks\, or\, trademarks\, of\, their\, respective\, holders\, and\, product\, names\, may\, be\, registered\, trademarks\, or\, trademarks\, of\, their\, respective\, holders\, and\, product\, names\, may\, be\, registered\, trademarks\, or\, trademarks\, of\, their\, respective\, holders\, and\, product\, names\, may\, be\, registered\, trademarks\, or\, trademarks\, of\, their\, respective\, holders\, and\, product\, names\, may\, be\, registered\, trademarks\, or\, trademarks\, of\, their\, respective\, holders\, and\, product\, names\, name$ are hereby acknowledged.

Product appearance, configuration and/or specifications are subject to change without notice. This product is not available for some countries or regions. KONICA MINOLTA, symbol mark, Giving Shape to Ideas, CLOUD EYD, AccurioJet, AccurioLabel, AccurioPress and AccurioPro are registered trademarks or

trademarks of NONICA MINOLTA, INC. EFI is a registered trademark or a trademark of Electronics For Imaging, Inc. and/or its wholly owned subsidiaries in the U.S. and/or certain other countries. Intel and Intel Core are trademarks of Intel Corporation or its subsidiaries.

Windows and Internet Explorer are registered trademarks or trademarks of Microsoft Corporation in the U.S. and other countries. Mac and OS X are registered trademarks of Apple Inc. Ethernet is a registered trademark of Fuji Xerox Co., Ltd. X-Rite is a registered trademark or a trademark of X-Rite, Inc. Android is a registered trademark or a trademark of Google LLC in the U.S. and other countries. IOS is a registered trademark of Cisco System, Inc. in the U.S. and other countries. All other brands and product names are registered trademarks or trademarks of their respective owners.



Requirements for safe use

- Please read and follow the instruction manual to ensure safe operation.
- Only operate using appropriate power supply and voltage.
- Connecting the earth wire to an inappropriate place may cause explosion or electric shock. Please connect accordingly (Taiwan and the Philippines only).

Konica Minolta Business Solutions India Pvt. Ltd.